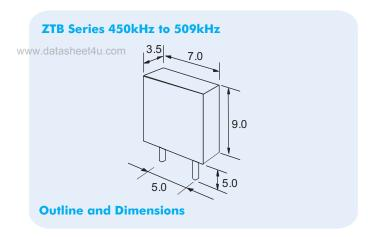
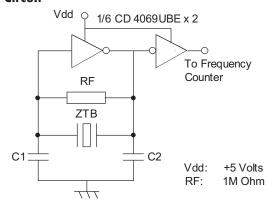


ZTB SERIES

ZTB SERIES 450kHz to 509kHz



Test Circuit



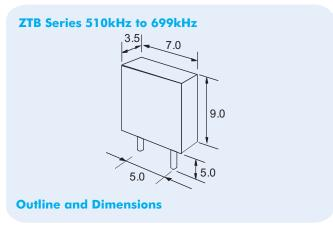
Electrical characteristics

Part Number	Frequency Range (kHz)	Frequency Accuracy at 25°C	Temperature Stability -20° to +80°C	Stability	Resonance Resistance (Ω) max.	C, (pF)	C ₂ (pF)
ZTBE	450 to 509	±2.0kHz	±0.3%	±0.5%	20	100pF	100pF

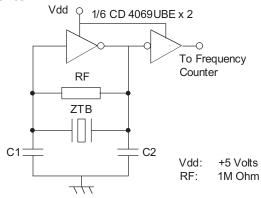
(For ---- insert frequency)

ZTB SERIES

510kHz to 699kHz



Test Circuit



Electrical characteristics

	Part Number	Frequency Range (kHz)	Frequency Accuracy at 25°C	Temperature Stability -20° to +80°C	Stability	Resonance Resistance (Ω) max.	C, (pF)	C ₂ (pF)
ZTBP 510 to 699 ±2.0kHz ±0.3% ±0.5% 35 100pF 100pF	ZTBP	510 to 699	±2.0kHz	±0.3%	±0.5%	35	100pF	100pF

(For ---- insert frequency)